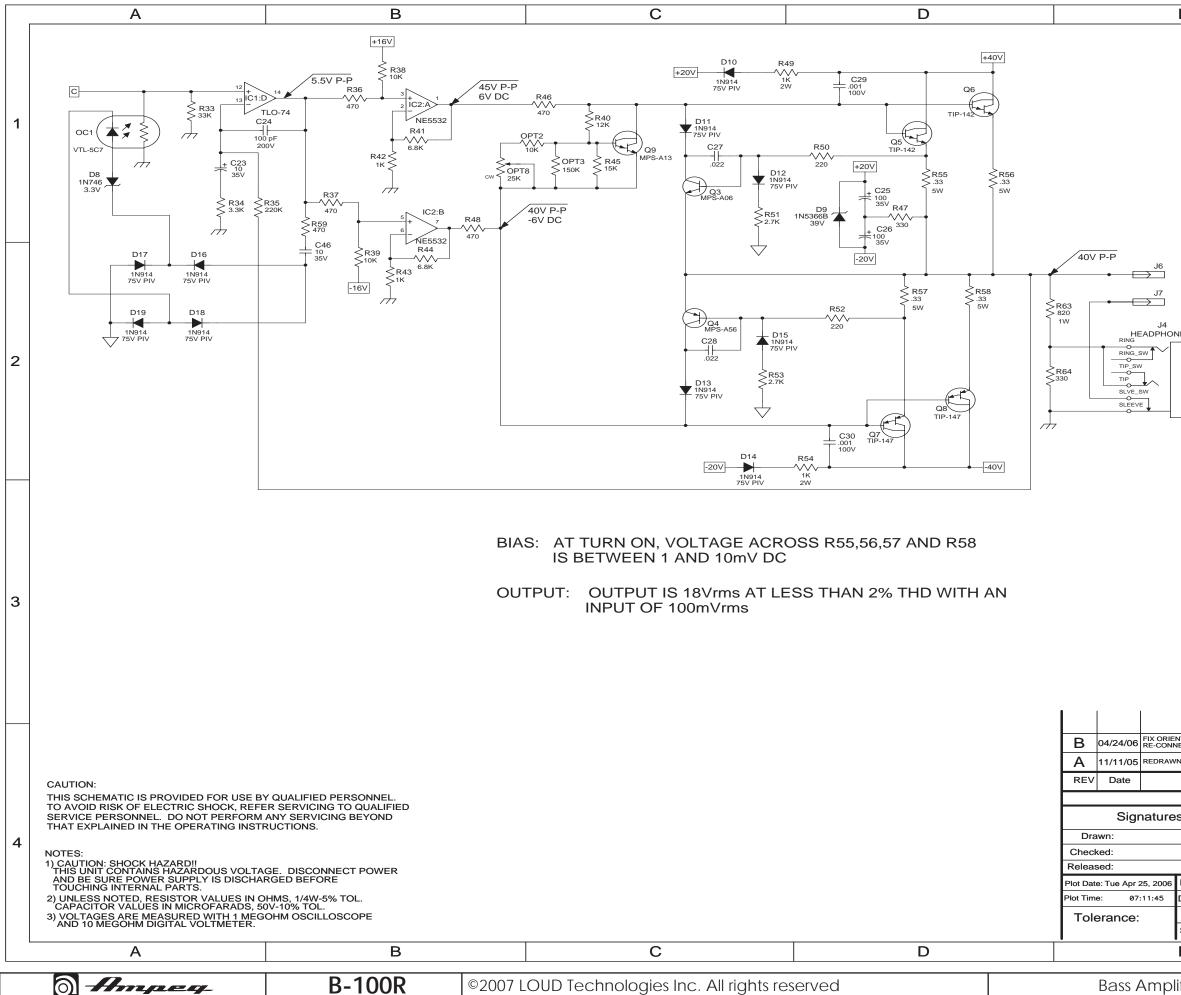
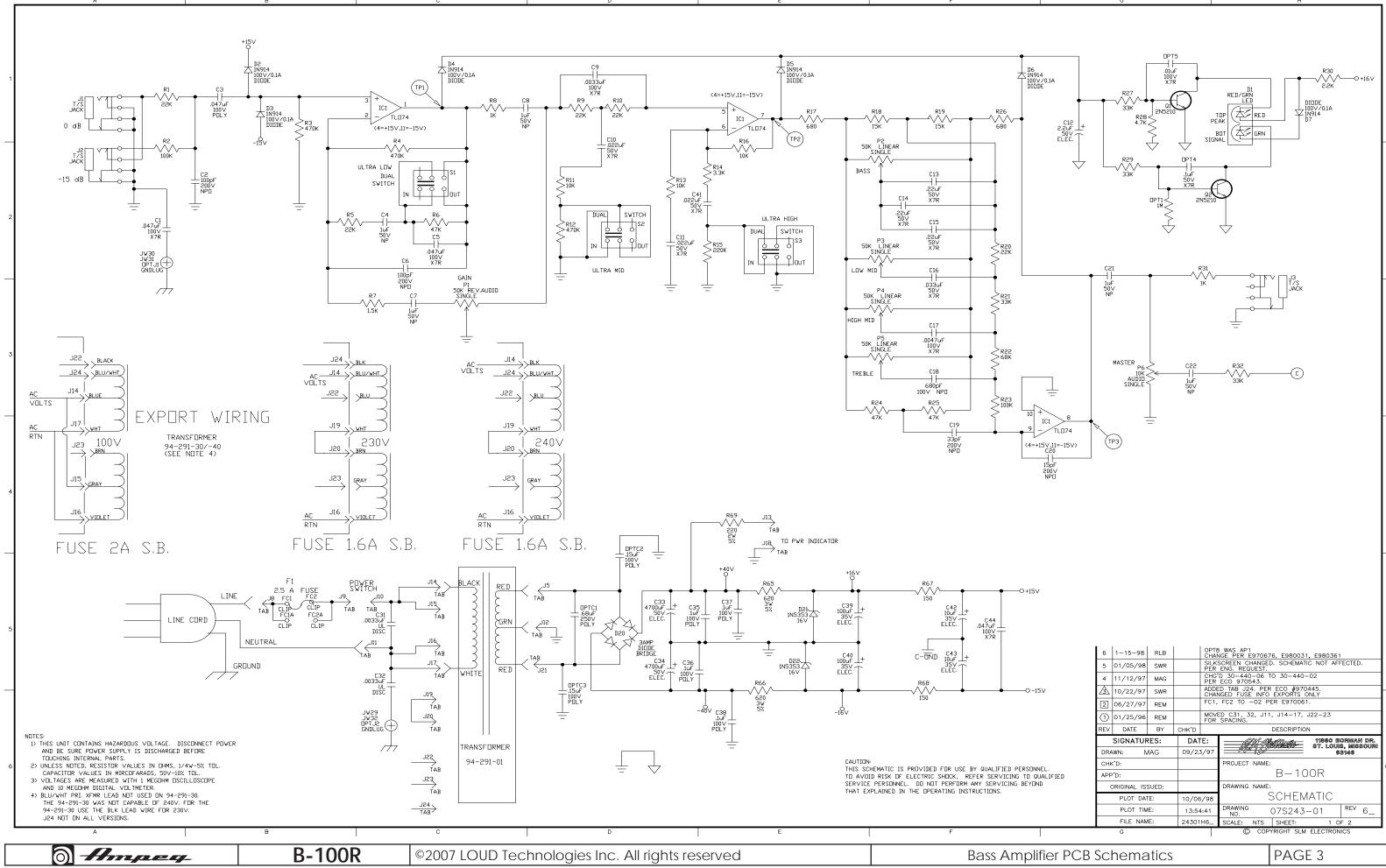


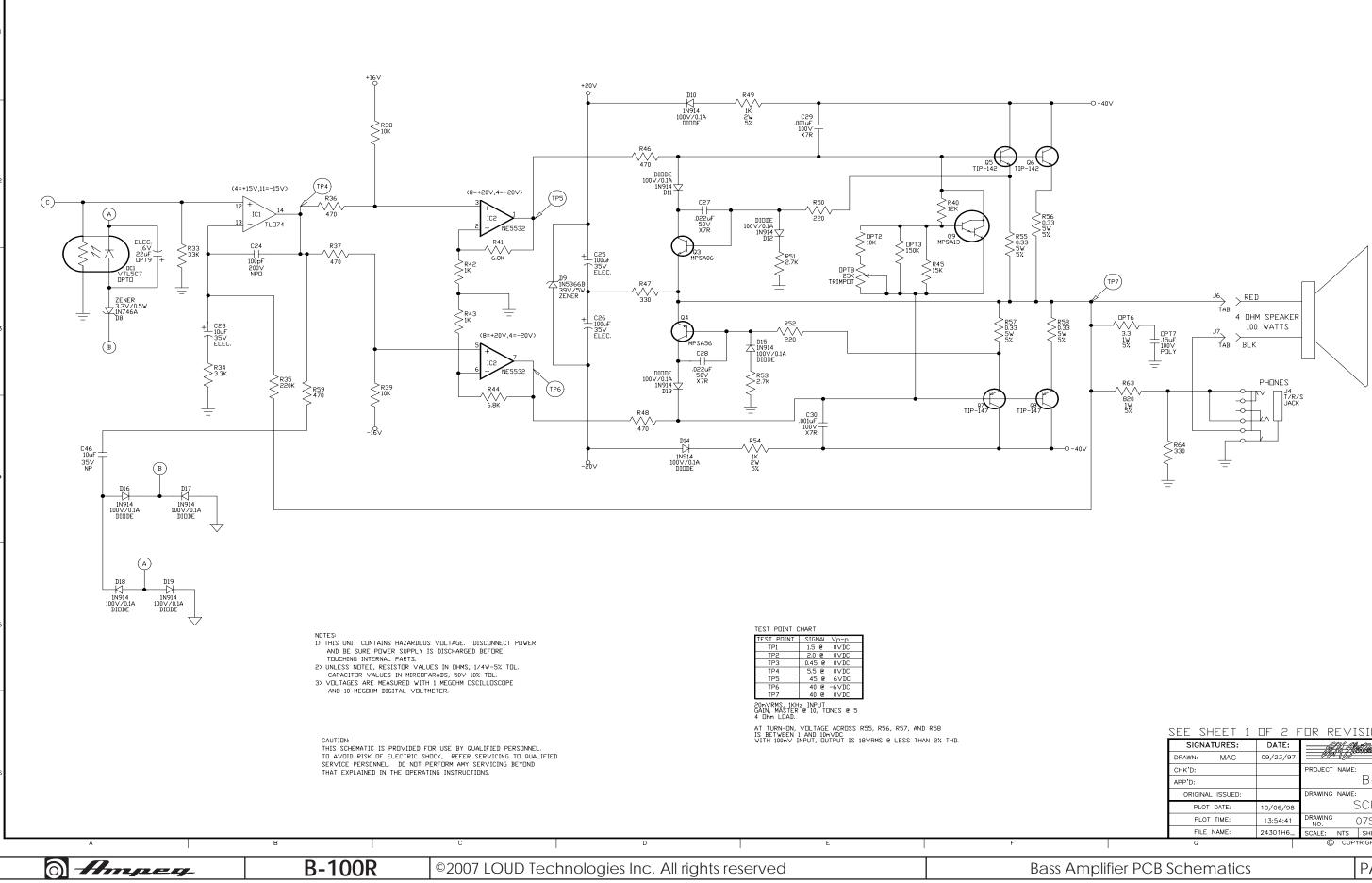
lifier PCB	Schematics
------------	------------



	E				F		
							1
✓ P-P J6 J7 J4 HEADPHOI RING RING_SW TIP_SW TIP_SW SLVE_SW SLEEVE	NE						2
							3
04/24/06 FIX ORIE RE-CONI 11/11/05 REDRAW			R01904 DR050353	WFB WFB			
Date	DESCRIPT		Ecr(s)/Ecn(s)	Chgd By	Appvd by	Date	
		D ON THIS DRAWING IS PROPRIETARY TO MUSIC, INC					
Signature		Date:	ALM FLACTRONALES-				
awn:	WFB	11/09/05	1901 Congressional, St. Louis, MO 63146 First Used On:				
ked: sed:			. not 0300 On.				
te: Tue Apr 25, 2006	Drawing Size:	С	Drawing Title:	S AMP			
ne: 07:11:45	Drawing Type:				SCHEN		
erance:	Class Code: Sheet 2	NONE of 2	Drawing Numbe	er:	0	7S243	
	l				F		
E					F		
Bass Amp	lifier PCB	Bass Amplifier PCB Schema			PAGE	2	



6 1-15-98 RLB OPT8 WAS AP1 CHANGE PER E970676, E980031, E980361 5 01/05/98 SWR SILKSCREEN CHANGED. SCHEMATIC NOT AFFECTED. PER ENG. REQUEST. 4 11/12/97 MAG CHC7) 30-440-06 TO 30-440-02 -15V												
-15V 5 01/05/96 SWR PER ENG. REDUEST. 4 11/12/97 MAG CHG ¹ D 30-440-06 TO 30-440-02 PER ECO 970543. 10/22/97 SWR ADDED TAB J24. PER ECO #970445. CHANGED FUSE INFO EXPORTS ONLY 2 06/27/97 REM FC1, FC2 TO -02 PER E970061. (1) 01/05/06 PEU MOYED C31, 32, J11, J14-17, J22-23		6	1-15-98	RLB					76, E980031	, E98036	1	
-15∨ ▲ 11/12/37 MAG PER ECO 970543. -15∨ ▲ 10/22/97 SWR ADDED TAB J24. PER ECO #970445. CHANGED FUSE INFO EXPORTS ONLY [2] 06/27/97 REM FC1, FC2 TO -02 PER E970061. (3) 01/25 (06 PEN MOVED C31, 32, J11, J14-17, J22-23		5	01/05/98	SWR	PER							1
Image: State of the s		4	11/12/97	MAG					TO 30-440-	02		1
(1) 01/25/06 DEN MOVED C31, 32, J11, J14-17, J22-23	-15V	15V 🖄 10/22/97 SWR			ADDED TAB J24. PER ECO #970445. CHANGED FUSE INFO EXPORTS ONLY					┣		
(1) 01/25/96 REM MOVED C31, 32, J11, J14-17, J22-23 FOR SPACING.		2	06/27/97	REM		FC1,	FC2 TO -	-02 P	ER E970061	•		1
		$\langle 1 \rangle$	01/25/96	REM		MOV FOR	ED C31, 3 SPACING.	2, J1 ⁻	I, J14-17, .	J22-23		1
REV DATE BY CHK'D DESCRIPTION		REV	DATE	BY	снк'р				DESCRIPTION	4		1
SIGNATURES: DATE:			SIGNATUR	RES:	DAT	ſE:						1
DRAWN: MAG 09/23/97	СНК'Д:		09/23	3/97								
					PROJECT	NAME				6		
qualified app'd: B-100R		APP'D:			B-100R		OR					
(DND ORIGINAL ISSUED: DRAWING NAME:	ORIGINAL ISSUED: PLOT DATE: PLOT TIME:				DRAWING	NAME	:			1		
plot date: 10/06/98 SCHEMATIC			10/06/98		SCHEMATIC							
PLOT TIME: 13:54:41 DRAWING 07S243-01 REV 6_			PLOT TIN	IE:	13:54:41				07S243-	-01	REV 6_	1
FILE NAME: 24301H6_ SCALE: NTS SHEET: 1 OF 2			FILE NAM	IE:	24301H		SCALE:	NTS	SHEET:	1 (OF 2	1
G © COPYRIGHT SLM ELECTRONICS	[G				Ô	COP	YRIGHT SLM	ELECTRO	NICS	-
lifier PCB Schematics PAGE 3	lifier DCP Schematics											



			5
			_
	SEE SHEET 1	OF 2 F	TOR REVISION HISTORY
	SIGNATURES:	DATE:	11880 BORMAN DR.
	DRAWN: MAG	09/23/97	<u> </u>
	CHK'D:		PROJECT NAME: 6
	APP'D:		B-100R
	ORIGINAL ISSUED:		DRAWING NAME:
	PLOT DATE:	10/06/98	SCHEMATIC
	PLOT TIME:	13:54:41	DRAWING 07S243-01 REV 6_
	FEOT HME.	15:54:41	NO. $0/3243-01$ 0_
	FILE NAME:	24301H6_	SCALE: NTS SHEET: 2 OF 2
			NO
lifier PCB	FILE NAME:		SCALE: NTS SHEET: 2 OF 2